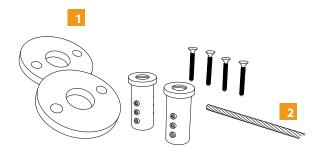
Installation instructions for: CSWALANC Powered Anchor

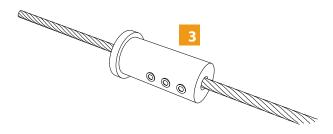


Unpack all items

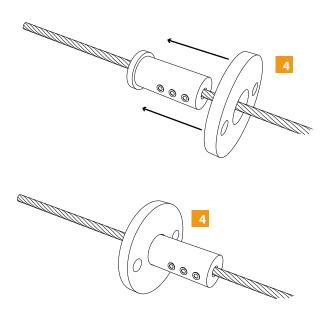
Lay cable out



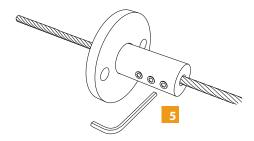
Feed cable through 1.5" round cylinder for holding cable.



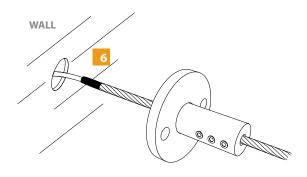
Feed cable through 1.75" round wall mount piece.



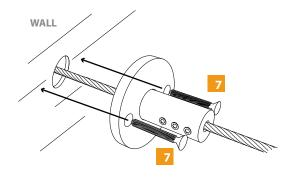
Tighten down set screws on 1.5" round cylinder so the cable is secured.

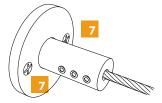


Wire the cable.



Pull all parts together and mount into the wall with the screws.





- Repeat.
- Power.